Anthilia Capital Partners SGR

Shareclass C Absolute Return Multi-Asset Fund

Anthilia White

Tunita

l raits	
Portfolio manager	Markus Ratzinger
AUM (MIn €)	90.76 €
Currency	Euro €
NAV frequency	Daily
UCITS Type	SICAV UCITS V
Domicile	Luxembourg
Custodian Bank	BNP Paribas
Auditor	Ernst&Young
Risk indicator	2/7
Shareclass info	
Shareclass info	
	144.50
NAV	144.50
NAV Inception date	2008-01-28
NAV Inception date ISIN Code	2008-01-28 LU0599024741
NAV Inception date ISIN Code Bloomberg ticker	2008-01-28 LU0599024741 PLANWTD LX
NAV Inception date ISIN Code Bloomberg ticker Management fee (%)	2008-01-28 LU0599024741
NAV Inception date ISIN Code Bloomberg ticker	2008-01-28 LU0599024741 PLANWTD LX
NAV Inception date ISIN Code Bloomberg ticker Management fee (%)	2008-01-28 LU0599024741 PLANWTD LX 0.4
NAV Inception date ISIN Code Bloomberg ticker Management fee (%) Performance fee (%)	2008-01-28 LU0599024741 PLANWTD LX 0.4 20
NAV Inception date ISIN Code Bloomberg ticker Management fee (%) Performance fee (%) Minimum investment	2008-01-28 LU0599024741 PLANWTD LX 0.4 20 5000000
NAV Inception date ISIN Code Bloomberg ticker Management fee (%) Performance fee (%) Minimum investment Contacts	2008-01-28 LU0599024741 PLANWTD LX 0.4 20 5000000 marketing@anthilia.it
NAV Inception date ISIN Code Bloomberg ticker Management fee (%) Performance fee (%) Minimum investment Contacts Website	2008-01-28 LU0599024741 PLANWTD LX 0.4 20 5000000 marketing@anthilia.it www.anthilia.it

Investment policy

The investment objective of Anthilia White is producing a positive and stable absolute return with low volatility (below 3%) and low correlation with global fixed income and equity markets. The Fund aims to achieve this objective by investing in a globally diversified portfolic comprising: 1. Equity and equity related securities; 2. Fixed income (any type of floating or fixed rate government or investment grade corporate debt security); 3. Short-term deposits and money market instruments; 4. Structured financial instruments listed or traded on one or more Recognised exchanges. No more that 10% of net asset value will be invested in such instruments.

Bond issuers

Issuer	Weight
IBRD-INTERNATIONAL BANK FOR RECON	24.04%
REPUBBLICA ITALIANA	6.30%
CITIGROUP GLOBAL MARKETS HOLDINGS	6.01%
EBRD-EUROPEAN BANK FOR RECONSTRU	4.70%
REPUBBLICA AUSTRIACA	4.38%
GOLDMAN SACHS INTERNATIONAL	4.11%
GOLDMAN SACHS FINANCE CORP INTERN	3.55%
DEUTSCHE BANK AG – FIL REGNO UNITO	3.07%
CITIGROUP INC	1.69%
INTESA SANPAOLO SPA	1.38%

Rating exposure

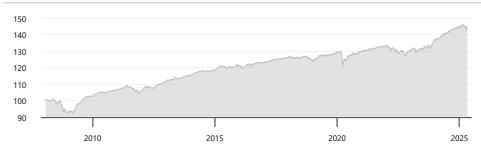
ITL

Rating	Weight
AAA	30.85%
AA+	5.34%
A+	4.58%
A	13.72%
A-	0.46%
BBB+	2.45%
BBB	5.52%
BBB-	8.43%
Portfolio duration	1.42
Currency exposure	
Currency	Weight
EUR	90.69%
GBP	5.15%
NLG	0.85%
SEK	0.76%
USD	0.68%





NAV since inception



Monthly Returns - last 10 years

Year	Jan	Feb	Mar	Apr	Mav	Jun	Jul	Aqo	Sep	Oct	Nov	Dec	Tot
2015	0.83	0.73	0.17	-0.07	0.02	-0.87	0.83	-0.04	-0.32	0.73	0.60	-0.28	2.32
2016	-0.81	-0.32	0.78	0.71	0.32	-0.87	0.93	0.25	0.35	0.28	-0.58	0.06	1.11
2017	0.55	0.06	0.38	0.47	0.21	0.14	0.09	-0.09	0.39	0.24	0.25	0.07	2.80
2018	0.30	-0.24	-0.44	0.30	-0.21	-0.03	0.61	0.17	-0.21	-0.62	-0.43	-0.96	-1.74
2019	0.93	0.54	0.45	0.85	-0.16	0.25	0.27	-0.47	0.50	0.25	0.44	0.19	4.12
2020	0.10	-0.28	-4.78	1.90	0.50	0.99	0.62	0.72	-0.12	-0.23	1.06	0.25	0.60
2021	0.18	0.32	0.20	0.47	0.05	0.22	0.11	0.40	0.25	0.35	-0.71	0.90	2.77
2022	-0.77	-0.73	0.24	-0.50	-0.59	-0.74	0.00	0.63	-2.20	0.67	1.00	0.63	-2.37
2023	0.89	-0.11	-1.03	0.68	0.17	0.34	0.85	-0.02	0.05	-0.28	1.95	1.68	5.26
2024	0.36	-0.13	1.09	0.73	0.40	0.16	1.06	0.34	0.71	-0.13	0.68	-0.09	5.30
2025	0.89	0.19	-0.61	-0.37	-	-	-	-	-	-	-	-	0.10

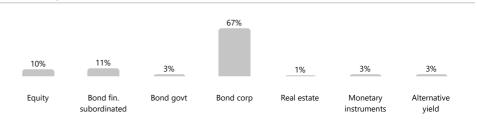
Past performance does not predict future performance

Performance analysis

YTD performance	0.10%	Annualized volatility	2.16%
Return since inception	44.50%	Maximum drawdown	-8.72%
Sharpe Ratio	0.68	Time to recovery (months)	7.90
		ESG score**	68/100

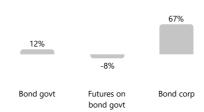
** The ESG score embraces environmental, social and governance factors through a value from 0 (min) to 100 (max).

Portfolio analysis



Bond composition

0.38%



Top holdings	
Name	Weight
INT BK RECON&DEV 23-31/05/2026 FRN	11.56%
INT BK RECON&DEV 05-07/10/2025 FRN	8.60%
CITIGROUP GLOBAL 16-30/09/2026 FRN	5.22%
EURO BK RECON&DV 05-22/07/2025 FRN	4.70%
AUSTRIA REP OF 05-10/10/2025 FRN	3.47%
GS FIN C INTL 18-25/07/2028 FRN	3.14%
ITALY BTPS 1.4% 20-26/05/2025	2.79%
Cash at sight DE – BP2S LUXEMBOURG	2.75%
DEUTSCHE BK LOND 16-09/03/2026 FRN	2.51%
GS INTERNATIONAL 17-20/01/2027 FRN	2.23%